London 20 Savile Row London W1S 3PR UK MCS © colchesterglobal.com Phone 44 20 7292.6920 Fax 44 20 7292.6932 New York 885 Third Avenue, 24th Floor New York, NY 10022, USA MCS@colchesterglobal.com Phone 646 472 1800 Fax 646 472 1810

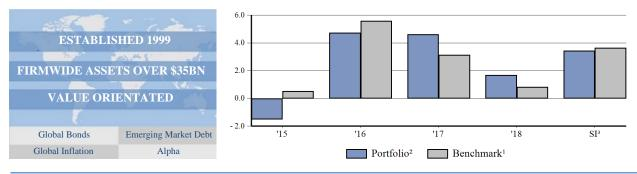
Singapore 6 Battery Road, #40-02A Six Battery Road, Singapore 049909 MCS@colchesterglobal.com Phone 65.3158.3760

Colchester Global Government Bond Fund – Class N

COLCHESTE

Monthly Report: August 2018

GROSS PERFORMANCE AS AT END OF AUGUST 2018



MARKET COMMENTARY

The absence of inflationary concerns, ongoing trade tensions and volatility in Emerging Markets in the past month supported lower yields across most of the major developed bond markets. The FTSE World Government Bond Index returned 0.1% over the month in US dollar hedged terms as positive returns in the US were offset by weakness in Japan and Italy. The unhedged return was -0.2% as the US dollar appreciated against most global currencies.

In the USA, investor focus was on the Jackson Hole meeting of policymakers where Federal Reserve Chairman Jerome Powell signalled that the Fed's "gradual process of normalisation remains appropriate". He noted that inflation is around the Fed's target and is not showing signs of accelerating despite strong macroeconomic data. Unemployment in July dipped to 3.9% amid ongoing rises in employment whilst second quarter GDP growth was reported at a better than expected 4.2%. The US Treasury market focused on the benign inflation backdrop as well as global concerns around Emerging Markets to produce a strong return of 0.8% in August. New Zealand bonds performed even better returning 1.4% as the Reserve Bank of New Zealand pushed back its forecast for a rate increase to late 2020.

Japanese bonds however declined over the month as the market digested a small shift in the Bank of Japan's monetary policy. While some analysts had been expecting an increase in the BoJ's target for the 10-year bond, the Bank maintained the zero target but stated that "yields may move upward and downward to some extent" around zero percent. This led longer dated yields to rise somewhat, steepening the yield curve and resulting in a negative return on the market of -0.5%.

Developed market bonds were generally insulated from the turmoil in Turkey and Argentina over the month, but there was some impact on vulnerable sovereigns in the Eurozone. Italian yields in particular jumped higher as investors remain nervous about the fiscal policies of the relatively new government. The populist government have adopted a confrontational stance with the European Commission regarding the Eurozone's budget rules and its new budget is due to be released by the end of September. The government want to loosen fiscal policy to meet election commitments including both lower taxes and higher spending. As the month came to an end, the rating agency Fitch put Italy's credit rating on negative outlook as the country's leaders opened discussions on the 2019 budget. The rise in yields in August resulted in a negative return of -3.0% for the Italian bond market. The German bund market meanwhile rallied to generate a return of 0.9%, potentially benefiting from a flight to quality.

Trade tensions continue to concern markets and in recent weeks the US administration announced that an agreement had been reached with Mexico on a trade deal; essentially a renegotiation of NAFTA although Canada has not yet been part of the new agreement. The US-Mexico deal met with mixed reaction from analysts and did not prevent the Mexican bond market from declining over the month. Returns from Mexican bonds were -0.5% for August, whilst Canadian bonds rallied to produce a return of 0.9%.

The US dollar generally strengthened in August, although the Japanese yen did appreciate by 1.0% underpinned by its safe haven status and the modest shift in policy by the Bank of Japan. The British pound dropped over the month by -0.9% despite the Bank of England increasing interest rates by 0.25% to 0.75% as Brexit negotiations continue to dominate the headlines. The Euro also weakened on the month, dropping -0.6%. Despite the agreement on a trade deal with the US, the Mexican peso sold off by -2.4% in August although this only partially reversed the 5% appreciation in July.

3. Annualized returns since inception.

Equity Trustees Limited (ABN 46 004 031 298, AFSL 240975) is the Responsible Entity of the Colchester Global Government Bond Fund (ARSN 168 909 671) (the "Fund"). This document is not intended to be securities or financial product advice and should not be relied upon as such. To obtain a copy of the Fund's PDS please contact Colchester. The PDS should be considered in deciding whether to acquire, or continue to hold, an investment in the Fund. This information is of a general nature only and does not take into account the investment objectives, financial situation or particular needs of any investor and should not be taken as a securities or stock recommendation. These factors should be considered before any investment decision is made in relation to the Fund. The performance of the Fund is not guaranteed. Colchester and Equity Trustees Limited make no representation (express or implied) and shall have no liability in any way arising from the provision of this document for any loss or damage, direct or indirect, arising from the use of this document.

^{1.} The FTSE World Government Bond Index 100% hedged in New Zealand dollars (NZD), formerly, The Citigroup World Government Bond Index 100% hedged in New Zealand dollars (NZD).

^{2.} Colchester Global Government Bond Fund - Class N whose inception date was 03 December 2015. Please see further footnotes on following pages for more details.

COLCHESTER

Monthly Report: August 2018

Gross Attribution of Total Returns				
	Portfolio ²	Benchmark ¹	Relative Return	
Monthly	0.43%	0.11%	0.31%	
Bonds	0.24%	0.11%	0.13%	
Currency	0.19%	0.00%	0.19%	

	Top 5 Bond Holdings
1	New Zealand Government 6% 15May2021
2	US Treasury 2% 31Aug 2021
3	Japanese Govt 0.1% 20Mar2020
4	US Treasury 5.375% 15Feb2031
5	US Treasury Inflation IX 2.125 15Feb2041

Top Active Currency Positions

Portfolio Exposure relative to Benchmark		% of Portfolio
Overweights		
1	Malaysia Ringgit	5.1%
2	Japanese Yen	2.4%
3	British Pound	2.0%
Underweights		
1	New Zealand Dollars	-19.7%

Portfolio Characteristics					
	Portfolio ²	Benchmark ¹			
Duration	6.10	7.72			
Yield	2.93	2.17			
Yield to Maturity	2.33	1.60			
Average Coupon	3.23	2.45			
Average Credit Rating	AA-	AA			

Equity Trustees Limited (ABN 46 004 031 298, AFSL 240975) is the Responsible Entity of the Colchester Global Government Bond Fund (ARSN 168 909 671) (the "Fund"). This document is not intended to be securities or financial product advice and should not be relied upon as such. To obtain a copy of the Fund's PDS please contact Colchester. The PDS should be considered in deciding whether to acquire, or continue to hold, an investment in the Fund. This information is of a general nature only and does not take into account the investment objectives, financial situation or particular needs of any investor and should not be taken as a securities or stock recommendation. These factors should be considered before any investment decision is made in relation to the Fund. The performance of the Fund is not guaranteed. Colchester and Equity Trustees Limited make no representation (express or implied) and shall have no liability in any way arising from the provision of this document for any loss or damage, direct or indirect, arising from the use of this document.

Colchester Global Government Bond Fund – Class N

MONTHLY PERFORMANCE COMMENTARY

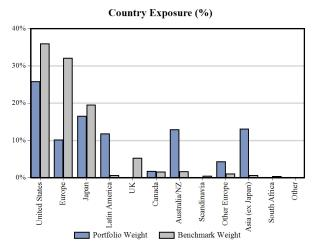
The fund returned 0.43% over the month, outperforming the benchmark which returned 0.11%. Bond selection added 0.13% to relative returns and currency selection added 0.19%. The top three positive bond contributors to relative returns were the overweight positions in US inflation-linked bonds and Singaporean nominal bonds and the underweight position in Japanese nominal bonds. The top three positive currency contributors to relative returns were the overweight positions in Japanese Yen, Malaysia Ringgit and British Pound.

August 2018



Monthly Report: August 2018

MONTH END POSITIONING



PERFORMANCE SINCE INCEPTION

Portfolio	2015	2016	2017	2018	SI ²³
Gross Returns	-1.51%	4.75%	4.61%	1.68%	3.44%
Benchmark ¹	0.52%	5.58%	3.14%	0.82%	3.66%
Relative Gross	-2.03%	-0.84%	1.47%	0.86%	-0.22%
YTD Returns	01:18	O2:18	Jul	Aug	YTD
YTD Returns	Q1:18	Q2:18	Jul	Aug	YTD
YTD Returns Gross Returns	Q1:18 1.20%	Q2:18 0.16%	Jul -0.12%	Aug 0.43%	YTD 1.68%
	•	•	•	0	

• Valuation and returns have been calculated in NZD as at month end. The WM-Reuters exchange rate used by the index provider in compiling their index is the predominant exchange rate used in valuing the Portfolio.

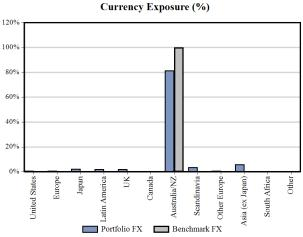
• Past performance is no guarantee of future performance and the value of any investment may fall as well as rise. This information is provided for indicative purposes only, and is supplied in good faith based on sources which we believe, but do not guarantee, to be accurate or complete as of the date of this document. Such information is current as of the date of this document and may be subject to change without notice. This document is not to be used or considered as an offer to sell or solicitation of an offer to buy any securities. Nothing in this document should be construed as providing any type of investment, tax or other advice. A full performance presentation in compliance with the Global Investment Performance Standards (GIPS ®) is available upon request. Additional information regarding policies and procedures for calculating and reporting returns is also available on request.

• The portfolio was in compliance with applicable investment guidelines throughout August 2018. The portfolio's guidelines are set out in the current prospectus.

• The gross performance record presented above does not reflect the deduction of management and custody fees, which will reduce overall client returns. As an example of the impact of investment management fees on the net return to investors: the value of a \$10 million investment at inception of 03 December 2015 on which the highest 70 basis points was payable, would be worth \$10.973 million gross of investment management fees and \$10.763 million net of fees as at the end of August 2018. The basis for calculating this example is to start with an investment amount, apply the monthly gross performance to the previous computed month end value, and deduct the highest fees payable (70.0 basis points) to compute the new month end value net of fees.Investment management fees are described in the current prospectus.

 Colchester Global Investors (Singapore) Pte. Ltd. is registered in Singapore, Company Registration No: 201202440M. Registered Office: 6 Battery Road #40-02A, Six Battery Road, Singapore 049909. Colchester Global Investors (Singapore) Pte. Ltd. holds a capital markets services licence in fund management issued by the Monetary Authority of Singapore pursuant to the Securities and Futures Act, Chapter 289 of Singapore. Colchester Global Investors (Singapore) Pte. Ltd. is exempt from the requirement to hold an Australian financial services licence under the Corporations Act 2001 (Cwlth) in respect of financial services provided. Colchester Global Investors (Singapore) Pte. Ltd. is regulated by the Monetary Authority of Singapore under Singaporean laws which differ from Australian laws.

Equity Trustees Limited (ABN 46 004 031 298, AFSL 240975) is the Responsible Entity of the Colchester Global Government Bond Fund (ARSN 168 909 671) (the "Fund"). This document is not intended to be securities or financial product advice and should not be relied upon as such. To obtain a copy of the Fund's PDS please contact Colchester. The PDS should be considered in deciding whether to acquire, or continue to hold, an investment in the Fund. This information is of a general nature only and does not take into account the investment objectives, financial situation or particular needs of any investor and should not be taken as a securities or stock recommendation. These factors should be considered before any investment decision is made in relation to the Fund. The performance of the Fund is not guaranteed. Colchester and Equity Trustees Limited make no representation (express or implied) and shall have no liability in any way arising from the provision of this document for any loss or damage, direct or indirect, arising from the use of this document.



August 2018