London 20 Savile Row London W1S 3PR UK MCS @colchesterglobal.com Phone 44 20 7292.6920 Fax 44 20 7292.6932 New York 885 Third Avenue, 24th Floor New York, NY 10022, USA MCS@colchesterglobal.com Phone 646 472 1800 Fax 646 472 1810

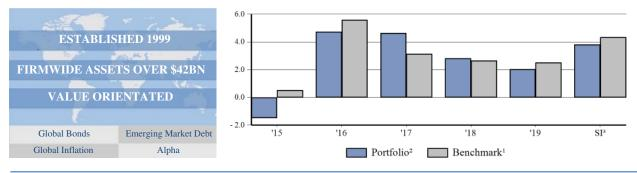
Singapore 6 Battery Road, #40-02A Six Battery Road, Singapore 049909 MCS @colchesterglobal.com Phone 65.3158.3760

Colchester Global Government Bond Fund – Class N

COLCHESTER GLOBAL INVESTORS

Monthly Report: March 2019





MARKET COMMENTARY

Ongoing trade tensions and slower global growth expectations kept central banks on hold, coupled with generally muted inflation expectations this was mostly bond supportive. In US dollar hedged terms, the FTSE World Government Bond Index returned 1.9% in March bringing the year to date return to 2.7%. The unhedged returns were still positive at 1.3% and 1.7% for March and the quarter respectively, this was despite some overseas currencies weakening versus the US dollar.

In the USA, expectations that the Federal Reserve had reached the end of its monetary tightening cycle increased. At the end of 2018 the Federal Reserve's "dot plot" projections were indicating the expectation of two further interest rate hikes. However, by the end of March 2019 this has shifted to indicate no further expected hikes in the immediate future. Overall, US economic growth continues to be strong, with a low unemployment rate of 3.8% and February's data release showing a mild annual rate of inflation of 1.5%, comfortably below the Fed's 2% target rate. On the political front, US-China trade negotiations continued throughout the quarter and ended on a more positive tone. US Treasury bonds returned 1.9% in March. In Canada, 10-year bonds also rallied as the Bank of Canada kept its key interest rate target at 1.75%, noting that the slowdown in the global economy had been "more pronounced" than previously forecast. It added that there was "increased uncertainty about the timing of future rate increases". Similarly, central banks in Australia and New Zealand switched their rhetoric to a dovish stance, on the back of weaker global growth, this proved very supportive and resulted in bond returns for the quarter of 4.1% and 3.3% respectively.

In the UK, Brexit continued to dominate headlines as the UK Parliament rejected Prime Minister Theresa May's proposed deal three times. May also saw several of her ministers resign from her cabinet, while Parliament also voted to control the Brexit agenda, wresting control of the withdrawal process from her. With Parliament unable to decide on a preferred Brexit option, safe-haven asset demand drove 10-year Gilt yields lower. This resulted in the UK being the best performing developed bond market in March, delivering a 3.6% return for the month and 3.8% for the quarter. In Europe, bond yields also fell broadly across most European markets, as the ECB revised down its growth forecast. Furthermore, ECB President Mario Draghi added that the ECB would take "all the monetary policy actions that are necessary and proportionate" to help the European economy, adding to an earlier announcement that it would not raise interest rates before the end of 2019 and would provide banks with cheap long-term loans known as TLTROs. This resulted in German 10 year Bund yields becoming negative once again whilst returning 1.7% in March and 2.1% for the quarter. Similarly, strong performances were recorded by Belgium, Portugal, France and Ireland all returning in the region of 3% to 4% over the quarter.

Emerging markets had generally positive returns over the period, with Mexican bonds rallying the most on expectations that Banxico may move to lower rates later this year due to falling inflation, which had reached a two-year low of 3.9% in February. With the current policy rate of 8.25%, Mexico continues to offer high real yields to investors and led to bond returns of 1.7% and 5.2% for the month and quarter. Colombian and Brazilian bonds also returned 3.3% and 2.8% respectively over the quarter.

With major central banks around the world pulling back from monetary tightening measures, performance versus the US dollar was mixed. The worst performing developed market currencies relative to the US dollar over the quarter were the Swedish krona and the Euro. Despite giving up some gains towards the end of the quarter, due to the continued uncertainty surrounding Brexit, the British pound was still the strongest performer among the major currencies over the quarter returning 2.3%. The Canadian dollar, New Zealand dollar and Mexican peso also recorded modest gains against the US dollar ranging from 1-2% over the quarter.

2. Colchester Global Government Bond Fund - Class N whose inception date was 03 December 2015. Please see further footnotes on following pages for more details.

3. Annualized returns since inception.

Equity Trustees Limited (ABN 46 004 031 298, AFSL 240975) is the Responsible Entity of the Colchester Global Government Bond Fund (ARSN 168 909 671) (the "Fund"). This document is not intended to be securities or financial product advice and should not be relied upon as such. To obtain a copy of the Fund's PDS please contact Colchester. The PDS should be considered in deciding whether to acquire, or continue to hold, an investment in the Fund. This information is of a general nature only and does not take into account the investment objectives, financial situation or particular needs of any investor and should not be taken as a securities or stock recommendation. These factors should be considered before any investment decision is made in relation to the Fund. The performance of the Fund is not guaranteed. Colchester and Equity Trustees Limited make no representation (express or implied) and shall have no liability in any way arising from the provision of this document for any loss or damage, direct or indirect, arising from the use of this document.

^{1.} The FTSE World Government Bond Index 100% hedged in New Zealand dollars (NZD), formerly, The Citigroup World Government Bond Index 100% hedged in New Zealand dollars (NZD).

COLCHESTER

Monthly Report: March 2019

Gross Attribution of Total Returns				
	Portfolio ²	Benchmark ¹	Relative Return	
Monthly	1.29%	1.84%	-0.55%	
Bonds	1.47%	1.84%	-0.37%	
Currency	-0.18%	0.00%	-0.18%	

Quarterly	2.03%	2.51%	-0.49%
Bonds	2.35%	2.51%	-0.17%
Currency	-0.32%	0.00%	-0.32%

Top 5 Bond Holdings			
1	US Treasury 5.375% 15Feb2031		
2	US Treasury 2% 31Aug 2021		
3	US Treasury 2.375% 15 Aug2024		
4	US Treasury 2.25% 15Nov2027		
5	US Treasury Inflation IX 2.125 15Feb2041		

Top Active Currency Positions

Portfolio Exp	% of Portfolio	
Overweights		
1	Malaysia Ringgit	4.5%
2	British Pound	2.4%
3	Japanese Yen	2.1%
Underweights		
1	New Zealand Dollars	-18.5%
2	Canadian Dollars	-0.1%
3	Colombian Peso	0.0%

Portfolio Characteristics

	Portfolio ²	Benchmark ¹
Duration	6.43	7.92
Yield	2.89	2.14
Yield to Maturity	2.20	1.31
Average Coupon	3.23	2.46
Average Credit Rating	AA-	AA

Colchester Global Government Bond Fund – Class N

MONTHLY PERFORMANCE COMMENTARY

The fund returned 1.29% over the month, underperforming the benchmark which returned 1.84%. Bond selection detracted -0.37% from relative returns and currency selection detracted -0.18%. The top three bond detractors from relative returns were the underweight positions in Europe, United Kingdom and United States. The top three currency detractors from relative returns were the long positions in Australian Dollars, British Pound and Hungarian Forint.

QUARTERLY PERFORMANCE COMMENTARY

The fund returned 2.03% over the quarter, underperforming the benchmark which returned 2.51%. Bond selection detracted -0.17% from relative returns and currency selection detracted -0.32%. The top three bond detractors from relative returns were the underweight positions in Europe, Japan and United Kingdom. The top three currency detractors from relative returns were the overweight positions in Japanese Yen, Swedish Krona and British Pound.

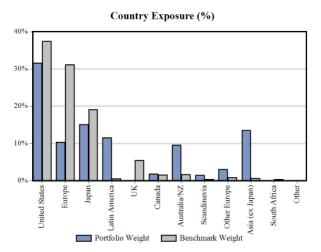
Equity Trustees Limited (ABN 46 004 031 298, AFSL 240975) is the Responsible Entity of the Colchester Global Government Bond Fund (ARSN 168 909 671) (the "Fund"). This document is not intended to be securities or financial product advice and should not be relied upon as such. To obtain a copy of the Fund's PDS please contact Colchester. The PDS should be considered in deciding whether to acquire, or continue to hold, an investment in the Fund. This information is of a general nature only and does not take into account the investment objectives, financial situation or particular needs of any investor and should not be taken as a securities or stock recommendation. These factors should be considered before any investment decision is made in relation to the Fund. The performance of the Fund is not guaranteed. Colchester and Equity Trustees Limited make no representation (express or implied) and shall have no liability in any way arising from the provision of this document for any loss or damage, direct or indirect, arising from the use of this document.

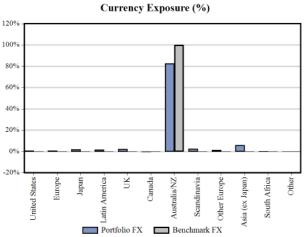
March 2019



Monthly Report: March 2019

MONTH END POSITIONING





PERFORMANCE SINCE INCEPTION

Portfolio	2015	2016	2017	2018	2019	SI ²³
Gross Returns	-1.50%	4.73%	4.64%	2.82%	2.03%	3.81%
Benchmark ¹	0.52%	5.58%	3.14%	2.66%	2.51%	4.35%
Relative Gross	-2.02%	-0.85%	1.50%	0.16%	-0.49%	-0.54%
YTD Returns	.Jan	Feb	Mar	01:19	YTD	
I ID Returns	Jan	rtb	wiai	Q1.17	110	
Gross Returns	0.41%	0.31%	1.29%	2.03%	2.03%	
Gross Returns Benchmark ¹	0.41% 0.81%	0.31% -0.15%	1.29% 1.84%	2.03% 2.51%	2.03% 2.51%	

Equity Trustees Limited (ABN 46 004 031 298, AFSL 240975) is the Responsible Entity of the Colchester Global Government Bond Fund (ARSN 168 909 671) (the"Fund"). This document is not intended to be securities or financial product advice and should not be relied upon as such. To obtain a copy of the Fund's PDS please contact Colchester. The PDS should be considered in deciding whether to acquire, or continue to hold, an investment in the Fund. This information is of a general nature only and does not take into account the investment objectives, financial situation or particular needs of any investor and should not be taken as a securities or stock recommendation. These factors should be considered before any investment decision is made in relation to the Fund. The performance of the Fund is not guaranteed. Colchester and Equity Trustees Limited make no representation (express or implied) and shall have no liability in any way arising from the provision of this document for any loss or damage, direct or indirect, arising from the use of this document.

March 2019

DISCLAIMERS

COLCHESTER

- Valuation and returns have been calculated in NZD as at month end. The WM-Reuters exchange rate used by the index provider in compiling their index is the predominant exchange rate used in valuing the Portfolio.
- Past performance is no guarantee of future performance and the value of any investment may fall as well as rise. This information is provided for indicative purposes only, and is supplied in good faith based on sources which we believe, but do not guarantee, to be accurate or complete as of the date of this document. Such information is current as of the date of this document and may be subject to change without notice. This document is not to be used or considered as an offer to sell or solicitation of an offer to buy any securities. Nothing in this document Performance Standards (GIPS ®) is available upon request. Additional information regarding policies and procedures for calculating and reporting returns is also available on request.
- The portfolio was in compliance with applicable investment guidelines throughout March 2019. The portfolio's guidelines are set out in the current prospectus.
- The gross performance record presented above does not reflect the deduction of management and custody fees, which will reduce overall client returns. As an
 example of the impact of investment management fees on the net return to investors: the value of a \$10 million investment at inception of 03 December 2015 on
 which the highest 70 basis points was payable, would be worth \$11.324 million gross of investment management fees and \$11.063 million net of fees as at the end
 of March 2019. The basis for calculating this example is to start with an investment amount, apply the monthly gross performance to the previous computed month
 end value, and deduct the highest fees payable (70.0 basis points) to compute the new month end value net of fees.Investment management fees are described in the
 current prospectus.
- Colchester Global Investors (Singapore) Pte. Ltd. is registered in Singapore, Company Registration No: 201202440M. Registered Office: 6 Battery Road #40-02A, Six Battery Road, Singapore 049909. Colchester Global Investors (Singapore) Pte. Ltd. holds a capital markets services licence in fund management issued by the Monetary Authority of Singapore pursuant to the Securities and Futures Act, Chapter 289 of Singapore. Colchester Global Investors (Singapore) Pte. Ltd. is exempt from the requirement to hold an Australian financial services licence under the Corporations Act 2001 (Cwlth) in respect of financial services provided. Colchester Global Investors (Singapore) Pte. Ltd. is regulated by the Monetary Authority of Singapore under Singaporean laws which differ from Australian laws.
- Source: London Stock Exchange Group plc and its group undertakings (collectively, the "LSE Group"). © LSE Group 2019. FTSE Russell is a trading name of certain of the LSE Group companies. "FTSE®" is a trade mark of the relevant LSE Group companies and is used by any other LSE Group company under license.
 "TMX®" is a trade mark of TSX, Inc. and used by the LSE Group under license. All rights in the FTSE Russell indexes or data vest in the relevant LSE Group nor its licensors accept any liability for any errors or omissions in the indexes or data and no party may rely on any indexes or data contained in this communication. No further distribution of data from the LSE Group is permitted without the relevant LSE Group company's express written consent. The LSE Group does not promote, sponsor or endorse the content of this communication.

Equity Trustees Limited (ABN 46 004 031 298, AFSL 240975) is the Responsible Entity of the Colchester Global Government Bond Fund (ARSN 168 909 671) (the"Fund"). This document is not intended to be securities or financial product advice and should not be relied upon as such. To obtain a copy of the Fund's PDS please contact Colchester. The PDS should be considered in deciding whether to acquire, or continue to hold, an investment in the Fund. This information is of a general nature only and does not take into account the investment objectives, financial situation or particular needs of any investor and should not be taken as a securities or stock recommendation. These factors should be considered before any investment decision is made in relation to the Fund. The performance of the Fund is not guaranteed. Colchester and Equity Trustees Limited make no representation (express or implied) and shall have no liability in any way arising from the provision of this document for any loss or damage, direct or indirect, arising from the use of this document.

March 2019